### **CCR Update: What's Next?!**

Midwest Environmental Compliance Conference Kansas City Convention Center

Subtitle



Presented by Gary Pendergrass, PE, RG, F.NSPE

Principal Geological Engineer

Date April 12, 2018

#### **CCR Rule**

- In April 2015, USEPA finalized the CCR Rule
- Established requirements for CCR disposal in utility waste landfills (UWLs) and surface impoundments (ash ponds)
- Response to TVA Kingston Plant CCR release in December 2008





### Background

- USEPA CCR Rule
  - Prescriptive
  - "Phase-oriented"
  - No risk assessment process
  - No review/approval process
  - One size fits all
  - Open to interpretation

#### Where We've Been

- Surface Impoundment Closures
- Ash Handling Improvements
- Groundwater Monitoring System Certification



# Where We're Going – Groundwater Monitoring

- Detection Monitoring
  - 8 rounds of groundwater sampling to establish background should be complete
  - If there are statistically significant increases (SSIs) in downgradient wells, assessment monitoring is triggered
- Assessment Monitoring
  - Establish Groundwater Protection Standard (GWPS)
    - GWPS higher of a) background or b) MCL
  - Exceedances of GWPS determined during assessment monitoring phase
  - If you have exceedences of GWPSs, you move from assessment monitoring to corrective action



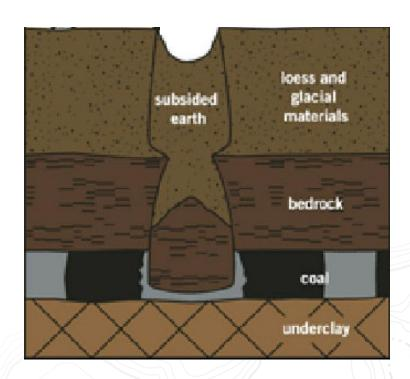
## Where We're Going – Unstable Area Certification

- Certification required by October 2018
- UWL siting criteria:
  - placement above the uppermost aquifer
  - proximity to wetlands
  - proximity to fault areas
  - seismic impact zone
  - avoidance of unstable areas
- First four apply only to new UWLs, fifth applies to both new and existing UWLs



#### What Constitutes Unstable Areas?

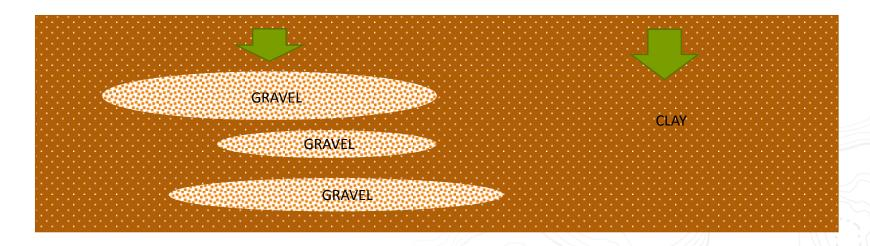
 Mine subsidence – this is probably more likely for UWLs constructed at mine mouth power plants.





#### What Constitutes Unstable Areas?

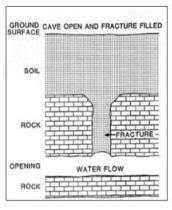
 Differential settlement – probably more likely for UWLs constructed in alluvial settings where part of footprint is underlain by soft clays and part is underlain by stronger alluvial gravels.

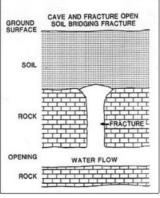


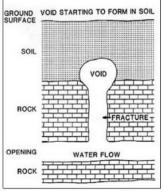


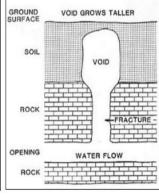
#### What Constitutes Unstable Areas?

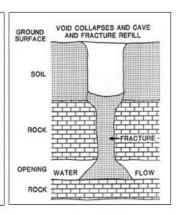
Karst – formation of sinkholes beneath the UWL.













#### What Constitutes Unstable Areas

• In all cases, the concern is that the integrity of the landfill liner system may be compromised.

### Certification of Landfill Stability

 GeoEngineers has developed techniques to produce high resolution 3D imagery of UWLs using Electrical Resistivity Tomography (ERT) and Multi-Channel Analysis of Surface Waves (MASW).





## **Coming Changes**

# Water Infrastructure Improvements for the Nation (WIIN) Act

- Provides for state CCR Permit Programs
- Provides USEPA the authority to review and approve state CCR Permit Programs
- State programs must be "as protective as" USEPA CCR Rule
- In "non-participating states," USEPA must implement a permit program



# Proposed Amendments to National CCR Regulations

- Addresses provision of Final Rule that were remanded back to EPA by the D.C. Circuit Court
- Provides states, under the WIIN Act, the ability to set certain alternative performance standards
- Provides for flexibilities in state CCR Permit Programs
- Clarifies non-groundwater releases with respect to corrective action
- Provides restriction for height of vegetation with respect to slope protection



# Proposed Amendments to National CCR Regulations

- Adds boron to Appendix IV
- Allows CCR in final cover systems for units closing with waste-in-place
- Allows alternative closure for facilities with continued need to manage non-CCR waste streams
- Out for comment through April 30



### State Programs - Missouri

- MO Senate measure passed which would give MDNR authority to establish rules and approve target levels for a state CCR program
- Similar MO House bill has not yet reached the chamber floor
- MDNR working on state CCR regulations and holding stakeholder group meetings



### State Programs - Kansas

- EPA conditionally approved Kansas Solid Waste Management Plan in October 2015
- Kansas SWMP incorporates by reference federal CCR Rule
- Approval conditioned on Kansas adopting federal minimum CCR standards
- Until process is complete, existing state laws regulations, and permitting authority govern CCR disposal



#### Questions?

Gary Pendergrass, PE, RG, F.NSPE

Principal Geological Engineer

GeoEngineers, Inc.

3050 S. Delaware

Springfield, MO 65804

Ph: 417.838.4432

gpendergrass@geoengineers.com

